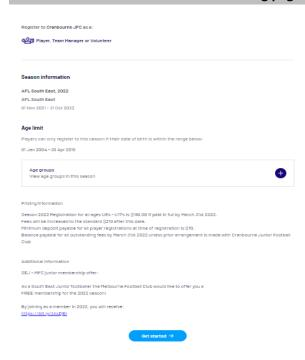
## PLAYER REGISTRATION PROCESS IN PLAY HQ



#### STEP 1. Follow Play HQ link below to access Cranbourne Junior Football Club Registration page;

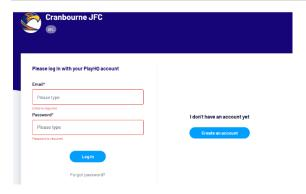
https://www.playhq.com/afl/register/48f989

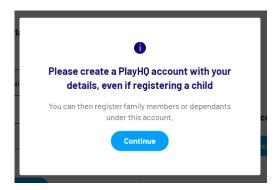
#### STEP 2. Scroll to the bottom of the landing page and click GET STARTED



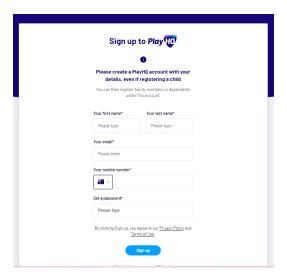
#### STEP 3. Parent / Guardian New Account Creation

Register your email address prior to adding any players to your profile

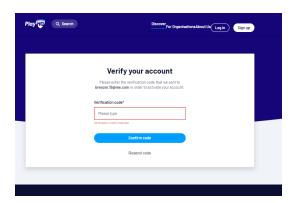




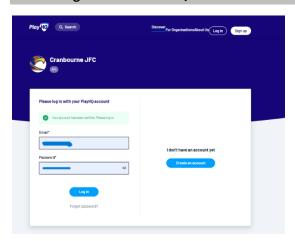




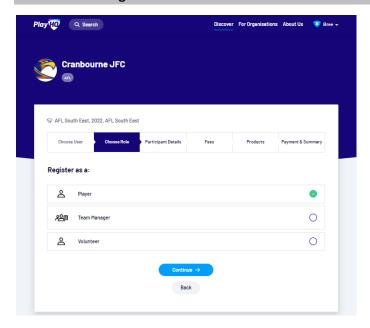
STEP 4. Verify New Account by following email received by PLAY HQ



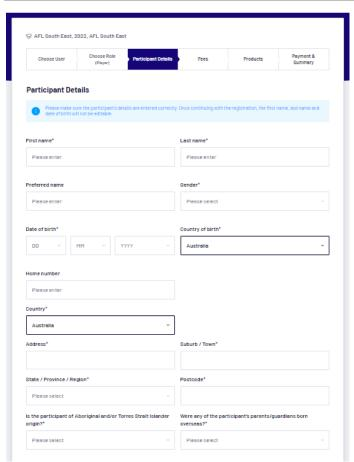
## STEP 5. Log into new Parent / Guardian PLAY HQ Account



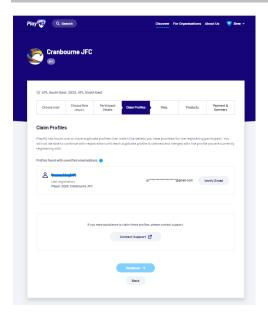
## **STEP 6. Select Register PLAYER**



# STEP 7. Fill in all basic player details, this will allow the system to recognise the information migrated from Sports TG



## STEP 8. Claim returning player profile (if applicable)

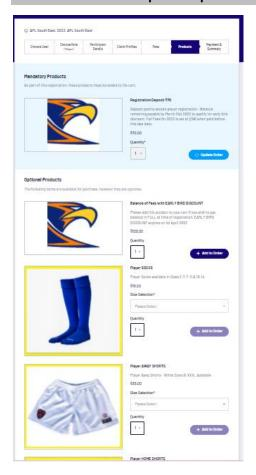


#### STEP 9. Select products;

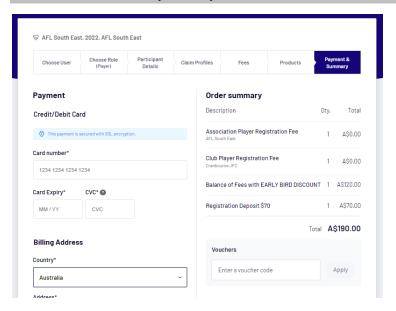
A mimimum of \$70 payable at time of registration and this is automatically selected.

Please add the EARYLY BIRD \$120 payment also if you wish to pay in full at time of registration.

You will also see the option to pre-order player uniform if required.



## **STEP 10. Order Summary and Payment**



Please contact the Cranbourne Junior Football Club if you have any difficulty following the returning player registration process;

**Bree Mason** 

0447493766

Info.cjfc@gmail.com